

Enhancing Environmental Prevention Efforts in Washington State

Webinar Three: Evaluating Environmental Strategies

September 21, 2017

Presenter



Transforming lives

Rodney Wambeam, PhD University of Wyoming





One Final Review

What are Environmental Strategies?

Environmental Strategies are approaches that coalitions use to change the context in which substance abuse occurs.

From CADCA's Primer, "The Coalition Impact: Environmental Prevention Strategies"

Environmental Strategies incorporate prevention efforts aimed at changing or influencing community conditions, standards, institutions, structures, systems and policies.

Playing the Short and Long Game



Fidelity Rubrics for Environmental Strategies

Preparation										
Core Activity	Missing 0	Weak Fidelity 1	Moderate Fidelity 2	Strong Fidelity 3	Rating Score					
Baseline survey data that describe the attitudes and behaviors of the target population was collected.	No baseline data collected	Some data were used, but did not reflect the attitudes and behaviors of the target population	Survey data mostly reflected recent attitudes and behaviors of the target population, but quality could be improved	A recent survey collected high quality, up-to-date data on attitudes and behaviors of the target population						
Positive messages that point out and attempt to correct misperceptions around substance use within the targeted population were developed in an attempt to change the social norm.	No messages developed	Positive messages were created, but they may not be believable, fully address the target population, or describe social norm data	Positive and believable messages that address the target population and data were created	Clever, engaging, believable, messages that correct misperceptions and speak to the target population using accurate data were created						

Questions/Discussion

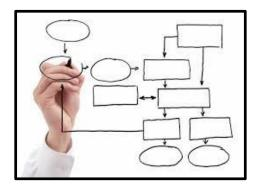


Change Your Thinking

Evaluation Challenges

Processes

- Who do we count?
- When do we count them?
- For how long do we count them?
- What else do we count?



Outcomes

- How do we know things are changing?
- What caused the change?
- Did we reach our outcomes?



Different Unit of Analysis

From individuals

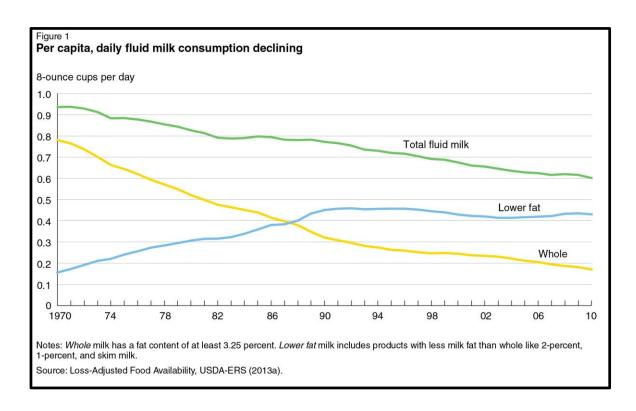




To populations

Evaluation Starts with Questions





http://www.ers.usda.gov/media/1118789/err149.pdf

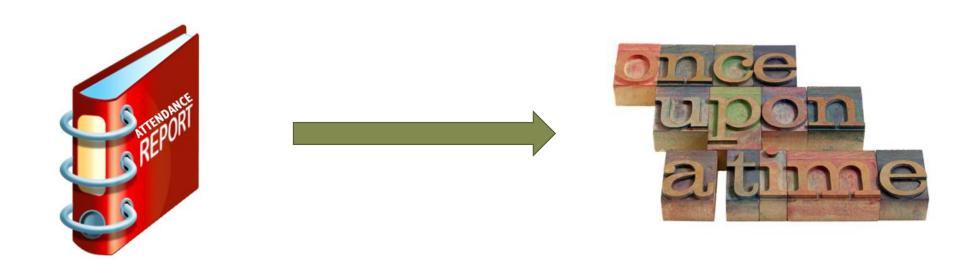
Questions/Discussion





Process Evaluation

Shift in Thinking about Processes



Digital Storytelling

http://digitalstorytelling.coe.uh.edu/

http://www.digitalstoryteller.org/

http://www.photovoice.org/





In Minerva...

Table 3: Guidance for Reporting Environmental Strategy Services

Code	CSAP Subcategory Name	Report Session Length	Report Period	Environmental Strategy Questions (per session)	R O C R/O
STV01	Environmental Consultation to Communities	Session Length (H:M)	Each Session	Enter Number of People Attended Presentation/Consultation (Excluding Elected Officials)	С
	Example: Town Hall Meetings/ Community Group Presentations			Enter Number of Elected Officials Reached	С
STV02	Preventing Underage Sale of Tobacco and Tobacco	Session Length	Each Session	1. Enter Number of People Trained	С
	Products-Synar Amendment	(H:M)	Monthly Roll-Up	Enter Number of Stores Visited (i.e. Retailer education)	С
STV03	Preventing Underage Alcoholic Beverage Sales	Session Length	Each Session	Enter Number of People Trained	С
	Example: RVP, Beverage server training; Retailer education.	(H:M)	Monthly Roll-Up	1. Enter Number of Stores Visited	С
STV04-1	Establishing ATOD-Free Policies-NEW Policy	Session Length = 0	Monthly Roll-Up	Enter Number of New Policies Established/Adopted/Enacted	R
	Session Name = Name of Policy			Enter Number of People Potentially Reached Within Area The Policy Covers	R
STV04-2	Establishing ATOD-Free Policies-Stakeholders	Session Length	Each Session	Enter Number of People Participate in Policy Stakeholder Meetings	R
	Session Name = Name of Policy	(H:M)		Enter Number of Elected Officials Reached (Not Counted Above)	0


Questions/Discussion



Outcome Evaluation

Shift in Thinking about Outcomes

From Program Evaluation



To Policy Analysis

Models Over Individual Variables



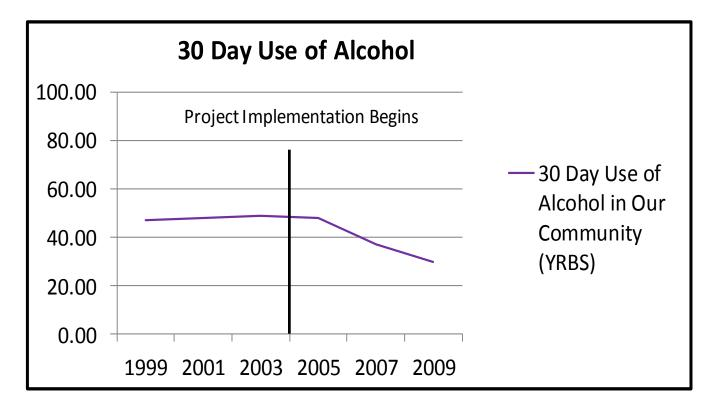


Ingredients

Dessert

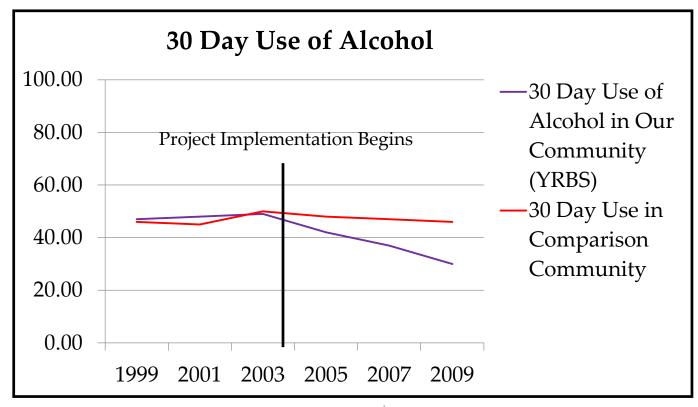
Potential Designs

Interrupted Time Series Analysis



Potential Designs

Control Series Analysis



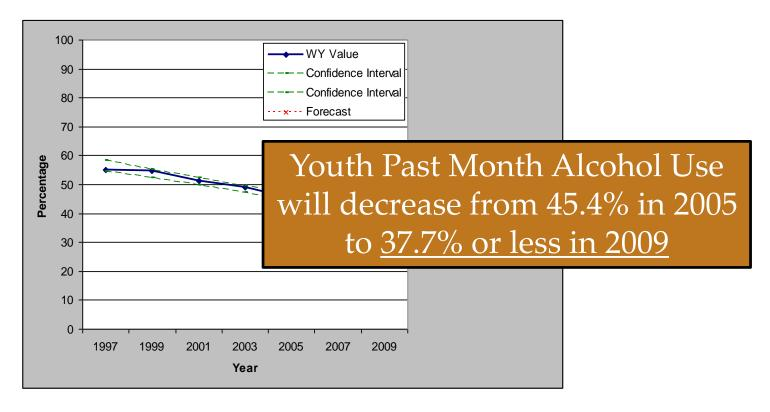
Choosing a Comparison Community

- Demographics
- Economy/Industry
- Educational Systems
- Not Receiving the Intervention
- Common Baseline Data



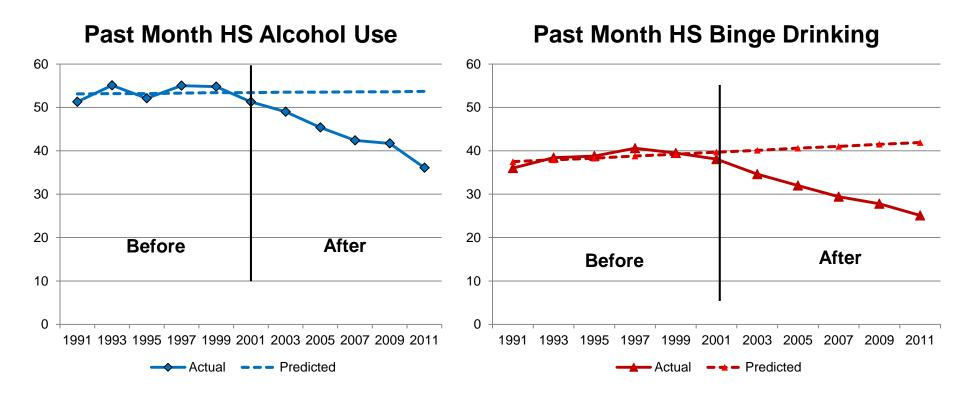
Setting Performance Targets

Underage Drinking Forecast



Wyoming Example

Time Series Analysis with Forecast



California Example

Control Series Analysis



- North Coastal Prevention Coalition
- Six years of preventing availability and messaging
- Past month use increased 0.3% compared to a 5% increase in the comparison community
- Lifetime use increased by **0.5%** compared to an **8%** increase in the comparison community

In Summary

Processes

Stop counting and



inalysis instead of
uation!

Questions/Discussion





Thank You!

Rodney A. Wambeam, PhD Senior Research Scientist 307-760-8928 rodney@uwyo.edu