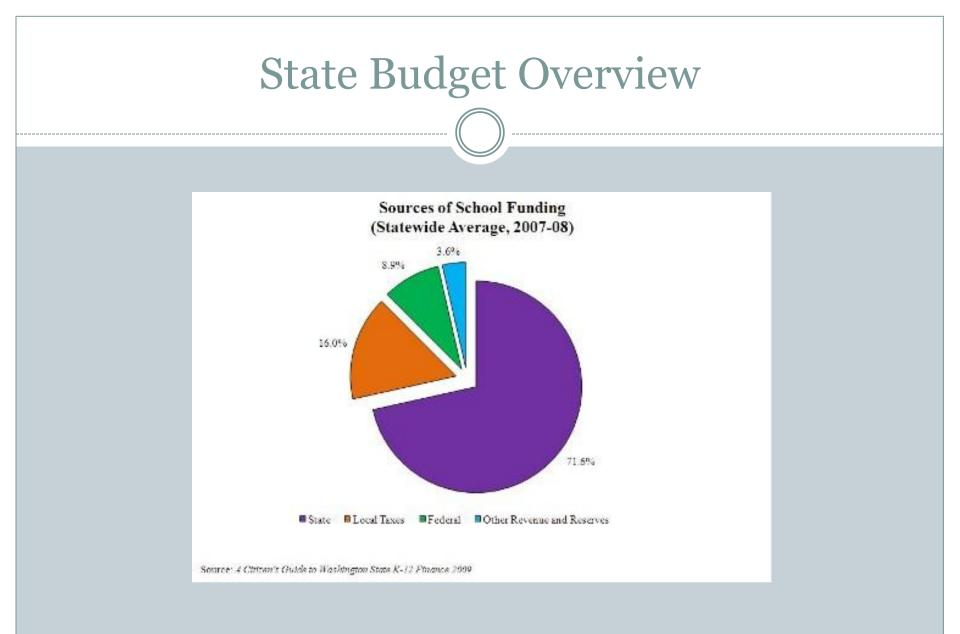
Education Sector Highlight

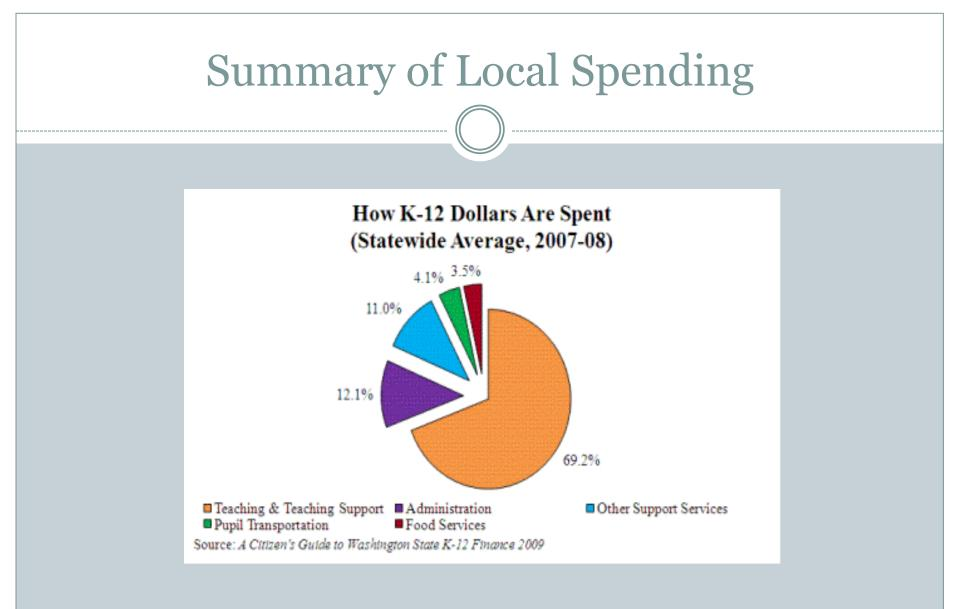
PRI LEARNING COMMUNITY SEPTEMBER 6, 2012

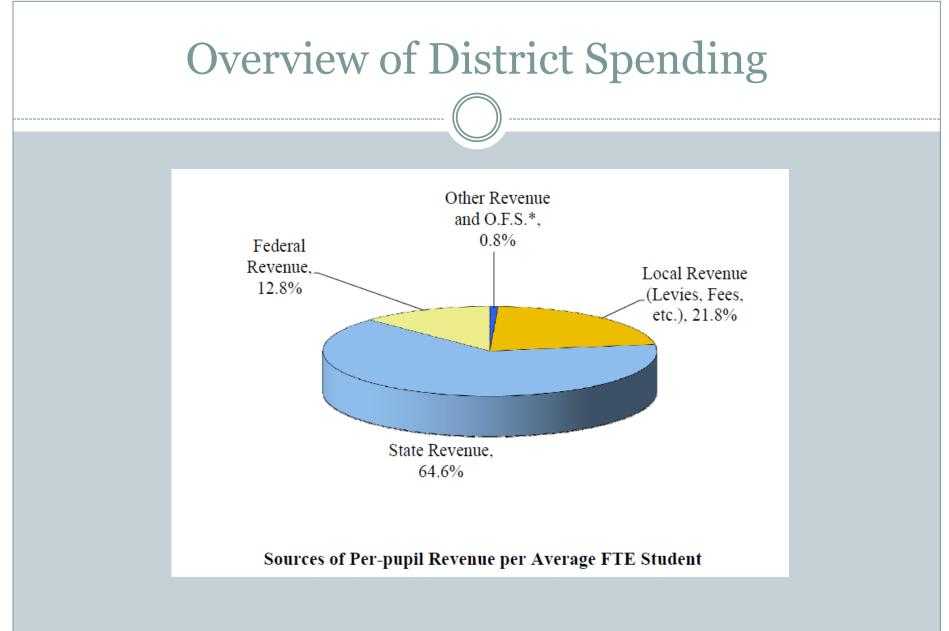
Mission and Purpose of Education

•What is Learning?

•What is the purpose of Public Education?







Here are the numbers....

- 1 OSPI (400 employees).
- 9 Educational Service Districts.
- 295 School Districts.
- 1.04 million students (K-12).

School Report Card

Student Demographics

Select year: 2011-12 🚽 🥹

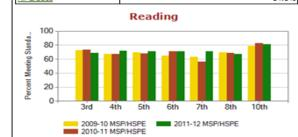
Grade Level	Reading	Math	Writing	Science
3rd Grade	68.7%	65.3%		
4th Grade	71.4%	59.3%	61.3%	
5th Grade	71.0%	63.7%		66.19
6th Grade	70.6%	61.4%		
7th Grade	71.2%	59.2%	71.0%	
8th Grade	67.2%	55.4%		66.39
10th Grade	81.1%	See EOC below	85.2%	

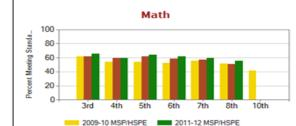
 Grade Level *
 EOC Math Year 1
 EOC Math Year 2

 All Grades
 71.0%
 79.1%

 Grade Level *
 EOC Biology

 All Grades
 64.1%





2010 11 MCD/UCDD

Student Demographics		
Enrollment		
October 2011 Student Count	1,044,613	
May 2012 Student Count	1,039,752	
Gender (October 2011)		
Male	538,291	51.5%
Female	506,322	48.5%
Race/Ethnicity (October 2011)		
American Indian/Alaskan Native	16,682	1.6%
Asian	74,451	7.1%
Pacific Islander	9,309	0.9%
Asian/Pacific Islander	83,760	8.0%
Black	47,722	4.6%
Hispanic	204,864	19.6%
White	628,456	60.2%
Two or More Races	63,111	6.0%
Special Programs		
Free or Reduced-Price Meals (May 2012)	472,871	45.5%
Special Education (May 2012)	137,777	13.3%
Transitional Bilingual (May 2012)	86,927	8.4%
Migrant (May 2012)	18,337	1.8%
Section 504 (May 2012)	20,870	2.0%
Foster Care (May 2012)	1,323	0.1%
Other Information (more info)		
Unexcused Absence Rate (2011-12)	415,560	0.4%
Adjusted 4-Year Cohort Graduation Rate (Class of 2011)		76.6%
Adjusted 5-year Cohort Graduation Rate (Class of 2010)		78.2%
College/University enrollment rates of graduates		

Teacher Information (2011-12) (<u>more info</u>)	
Classroom Teachers	59,191
Average Years of Teacher Experience	12.4
Teachers with at least a Master's Degree	67.5%
Total number of teachers who teach core academic classes	48,931
% of teachers teaching with an emergency certificate	0.0%
% of teachers teaching with a conditional certificate	0.0%
Total number of core academic classes	210 832

Purpose of Schools

No Child Left Behind (NCLB) is a reauthorization of the <u>Elementary and Secondary Education Act</u> NCLB supports <u>standards-based education reform</u>. The Act requires states give assessments to all students at select grade levels in order to receive federal school funding. NCLB expanded the federal role in public education through annual testing, annual academic progress, report cards, teacher qualifications, and funding changes.

State Constitution **ARTICLE 9**, **SECTION 1 PREAMBLE.** It is the paramount duty of the state to make ample provision for the education of all children residing within its borders, without distinction or preference on account of race, color, caste, or sex.

Current Influences

- Educational Opportunity Gap Oversight and Accountability Committee <u>Second Substitute Senate</u> <u>Bill 5973</u>.
- McCleary Lawsuit.
- Teacher Principal Evaluation Program <u>E2SSB 6696</u>.

GATE: Graduation a Team Effort

Graduation: A Team Effort http://www.k12.wa.us/SecondaryEducation/Graduati onTeamEffort/default.aspx.

Dropout Early Warning and Intervention System <u>http://www.k12.wa.us/SecondaryEducation/Graduati</u> <u>onTeamEffort/BuildingBridges/pubdocs/DEWISGuid</u> <u>e-Final.pdf</u>.

Student Support Services

OSPI's Student Support section supports educators, families, students, and community partners in creating and sustaining safe and supportive, high quality learning environments that increase the opportunity for achievement and success of all children and youth. http://www.k12.wa.us/LearningTeachingSupport/def ault.aspx

Student Support Programs

- Grant funded.
- School and community based.
- Within Student Support, includes: physical, social, emotional and mental health, as well as safety.
- Across OSPI, encompasses special education, school improvement, migrant and bilingual education, guidance and counseling, and career and technical education.

PRI Project

• Role of the OSPI

• Statewide system integration and alignment.

• Role of ESD

• District/building support for sustainability.

• Role of SAP

• Bridge between students, parents, administration.

PRI is an on-going process.

MOUs with Districts and Buildings

- HYS.
- Use as Alternative to Suspension.
- Cash match.
- Designated point of contact.
- Work station.
- Class time for prevention Education series.

SAPISP Workplans

- Program readiness.
- Program awareness.
- Parental consent.
- Referral protocol.
- Classroom presentations.
- Educational Support Groups.
- Engaging parents and communities.
- Core Team.

Workplan Continued

- Core Team.
- Staff training.
- School-wide events.
- School policies.
- Program evaluation.
- Program integration.

What else did we learn from Cohort 1 to help guide our work as we move forward?

Contact Information

GREG WILLIAMSON, DIRECTOR STUDENT SUPPORT GREG.WILLIAMSON@K12.WA.US

DIXIE GRUNENFELDER, PROGRAM SUPERVISOR STUDENT ASSISTANCE PREVENTION/INTERVENTION SERVICES PROGRAM (SAPISP)

DIXIE.GRUNENFELDER@K12.WA.US

DAN BISSONNETTE, MANAGER EDUCATIONAL SERVICE DISTRICT 121 SAPISP DBISSONNETTE@PSESD.ORG