

You can lead a coalition to data, but you can't make them . . .

Paul Evensen, Ph.D.
President
Community Systems Group, Inc.



Rapid Reflection

A group process you facilitate that leads members from a basic understanding of new data to making decisions based on that data.

- 1. What type of data are we looking at?
- 2. What are we seeing?
- 3. What does it mean?
- 4. What should we do about it?

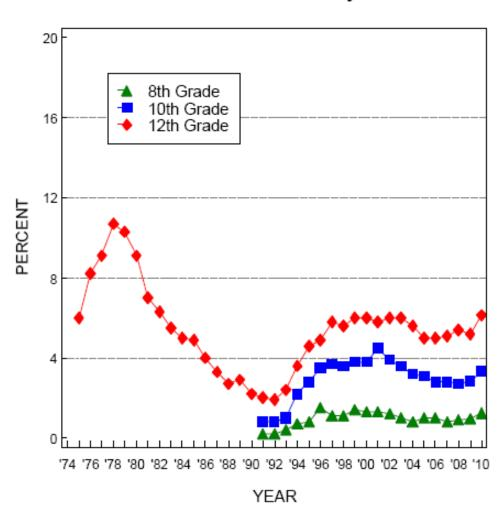
- 1. What type of data are we looking at?
 - a. What is the data being charted?[unit of measure]
 - b. How is the data being charted?[type of graph]

- 1. What type of data are we looking at?
 - c. Who does the data describe? [the 'n' or population]
 - d. When were the data collected?
 [time period]



Community Systems Group

% who used daily



- 2. What are we seeing?
 - a. What pattern are we seeing?

[trends or distribution]


b. When or where is the data different than this overall pattern?

[discontinuity]



Community Systems Group

% who used daily




- 3. What does it mean?
 - a. Is the pattern what we expected? [compared to theory or our plan]
 - b. Why do we think the pattern is happening? [underlying causes and influences]
 - c. What additional information do we need to fully understand the pattern?



Community Systems Group

% who used daily



- 4. What should we do about it?
 - a. Given what we have seen, what adjustments should we make in our work?[improvement]
 - b. Given what we have seen, who else should know about our conclusions? [coordination]

- 4. What should we do about it?
 - c. Given what we have seen, what can be said about our ability to achieve outcomes?[accountability]
 - d. Given what we have seen, what can we celebrate about our work?[celebration]