

Healthy Youth Survey Fact Sheet

Current Marijuana Use for Washington State

Gender: Both Number of Students Surveyed: 8,229 Year: 2012 Grade: 6

Background:

- · Smoking marijuana affects neuropsychological functioning, such as hand-eye coordination, reaction time, and memory.
- · Marijuana potency appears to have increased over time.
- · The earlier someone starts using marijuana, the greater their vulnerability to addiction and psychiatric disorders.

For More Information:

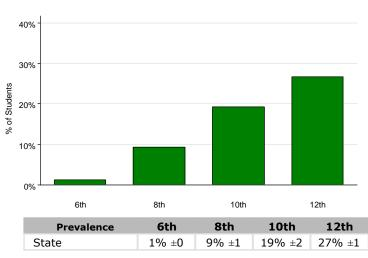
- · Parents, schools, kids, and communities can work together to keep youth safe. To see a list of prevention organizations in your county, go to the Start Talking Now website: www.starttalkingnow.org.
- For free guides on preventing alcohol and other drug use, call the ADAI Clearinghouse at the University of Washington: 206-221-8325, or adaiclearinghouse.org
- · Parents can find prevention tips at The Partnership at DrugFree.org website: www.drugfree.org
- For 24 hour help for mental health, substance abuse and problem gambling, call 1-866-789-1511 or visit www.waRecoveryHelpLine.org

Grade 6, 2012 40% 32% 30% % of Students 16% 20% 7% 10% 6% 0% Easy to get No/low risk of harm from reg. use Adults don't think it's wrong of harm trying 1-2 times

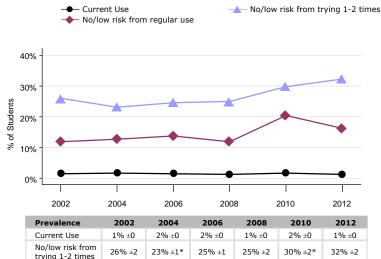
Attitudes about Marijuana Use

In 2012, 16% of 6th graders in our state thought there was little or no risk of using marijuana regularly.

Current Marijuana Use Statewide, All Grades, 2012

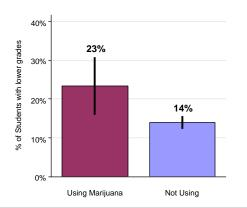


Current Marijuana Use and Perception of Harm Trends Grade 6



Fievalence	2002	2007	2000	2000	2010	2012
Current Use	1% ±0	2% ±0	2% ±0	1% ±0	2% ±0	1% ±0
No/low risk from trying 1-2 times	26% ±2	23% ±1*	25% ±1	25% ±2	30% ±2*	32% ±2
No/low risk from regular use	12% ±2	13% ±1	14% ±2	12% ±2	20% ±2*	16% ±2*

Statewide Relationship between Lower Grades and Marijuana Use Grade 6, 2012



Statewide. 6th graders who use marijuana are more likely to get lower grades in school (C's, D's or F's) compared to those who don't use

Prevalence is displayed with 95% confidence intervals (as \pm or black bar |) *indicates a significant change from the previous year, p<0.05