#### **An Introduction to Positive Community Norms**

#### **Community Prevention Wellness Initiative**

Washington State Department of Social and Health Services (DSHS) - Division of Behavioral Health and Recovery (DBHR)

April 2016 – Webinar For more information or permissions for citation contact:


Jeff Linkenbach, Ed.D.

Director / Research Scientist – Montana Institute
Faculty Affiliate – UM Mansfield Center
SW CAPT Associate – University of Oklahoma

Jeff@MontanaInstitute.com



### Montana Summer Institute July 6-9, 2016 Big Sky, MT






# Think Back 30 Years Ago This Month.... April 1986

#### "Safety Culture"







# It's about shared NORMS

"Its who we are,
What we believe
and how we do
things around here."



### Into the classroom....



Increase
Awareness
of Risks

Improve
Health &
Safety



### "Dude!

# That's not who we are.."





# "Best Practices" = Deficit Models

We're okay you're at risk!




### And...???

# College Student Binge Drinking Increased...




#### Using fear appeals can make the problem worse



United Press International (2007). Ads focused on 'drinking stories' may backfire. *United Press International*, December 11, 2007







#### **Look Closer**

# Hidden in Plain Sight










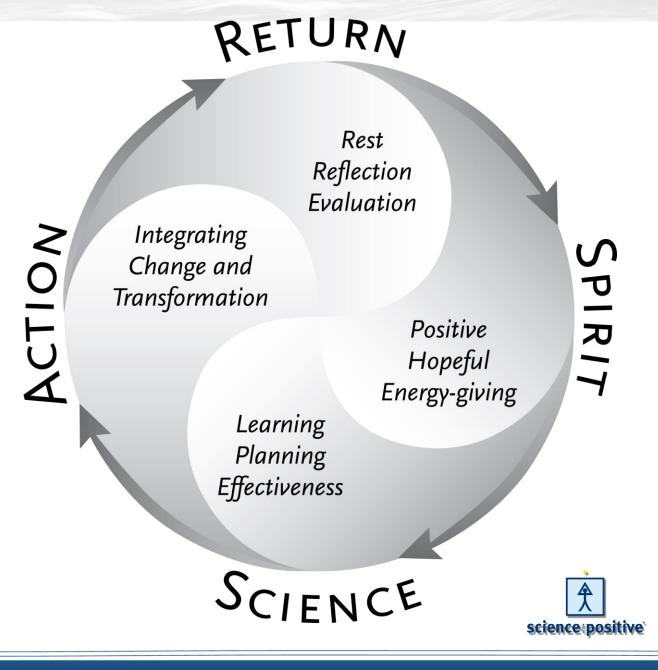




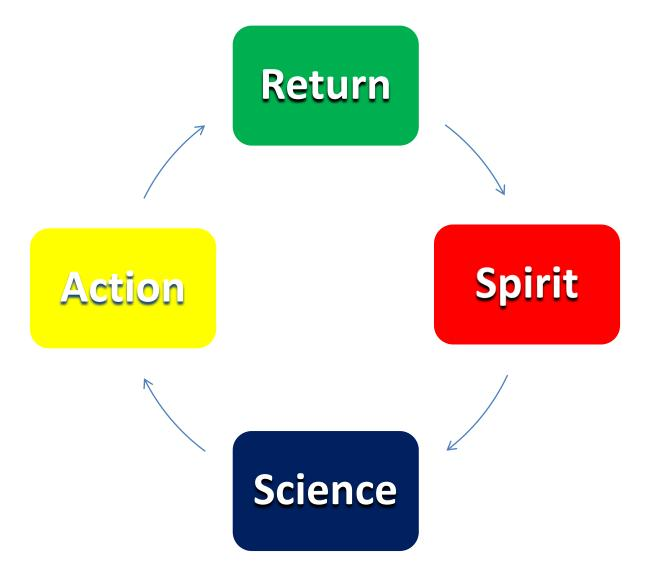


## Science of the Positive

Cycle of Transformation



#### Science of the Positive Process





#### **Guiding Questions**

#### **Spirit**

What will be the spirit of our work?

#### **Science**

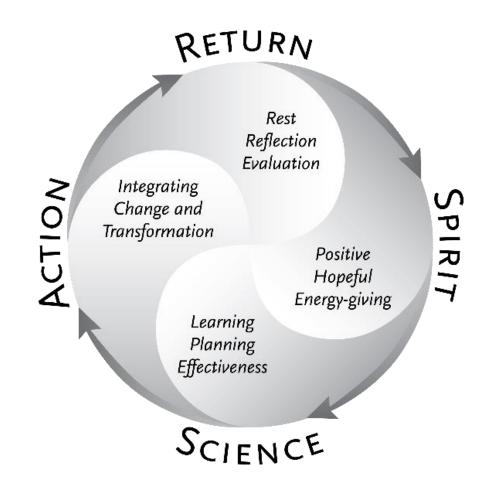
How will we approach the science?

#### **Action**

What will be our actions?

#### Return


What returns will we seek?





#### What will be the "spirit" of our work?








#### What will be the "Context" of our work?








### "If we want HEALTH, we must promote **HEALTH.**"

- Linkenbach, 2000







#### **Core Assumption**

The **POSITIVE** exists and is worth growing




# The solutions are in community





#### **Change and Transformation**



#### **Focus of Actions**

#### Change (PCN)

- Temporary
- Surface level
- Combines same elements-new formats
- More common
- Easier to measure
- Linear & stages
- Current paradigm

#### **Transformation**



- Lasting
- Deep core
- New elements, synergistic reactions
- More rare
- Difficult to measure
- Cyclical & quantum leaps
- Paradox & shifts



whyatt.com.au

© Tim Whyatt

## What's a norm?



# Norms Are Culture











### BREAKING NEWS!!!



#### **Examples of Norms**

#### Norms are majority data (51% or better)

- ➤ 54% of MN high school senior girls (51% boys) report not drinking alcohol in the past 30 days. (MN Student Survey, 2007)
- ➤ 75% of MN high school senior girls (65% boys) report not binge drinking in the last 2 weeks. (MN Student Survey, 2007)
- ➤92% of MN high school senior girls (72% boys) report not smoking tobacco in the past 30 days. (MN Student Survey, 2007)
- ➤99% of MN high school senior girls (97% boys) have not used methamphetamines in the past year. (MN Student Survey, 2007)



#### **Social Norms Theories**

Norm

The GAP

**Perceived Norm** 



#### **Key Terms**

#### **Actual Norm**

The actual behavior or attitude of the majority of a population; what **most people** do or believe.

#### **Perceived Norm**

The perceived behavior or perceived attitude of most people; what we think **most people** do or believe.





#### Norms Theories say...

## We tend to do (or believe) what we think MOST people do (or believe).



...and often what we think most other people do is wrong!





#### Misperceptions of Norms

What causes misperceptions?

What are the consequences?

 Can they be corrected to change attitudes and behaviors?





#### **Normative Misperceptions**

A normative misperception can be overestimating norms

or

**Under** -estimating norms.





## our BIG Idea?

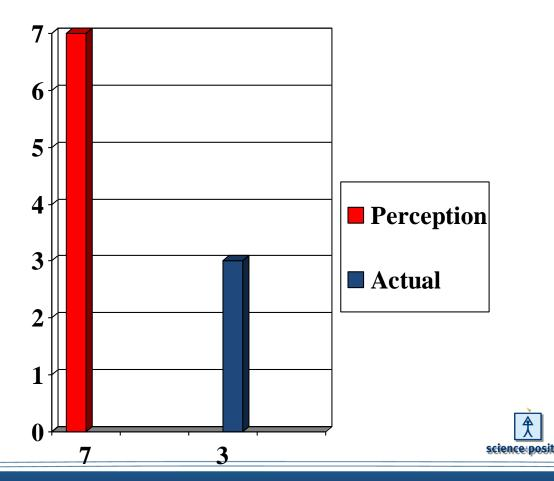
Misperceptions of norms operate as "hidden risk <u>AND</u> Hidden protective factors."

## **Actual Norms and Perceptions**

#### Montana Young Adults

Number of drinks consumed on average per occasion, 18-24 year old males.

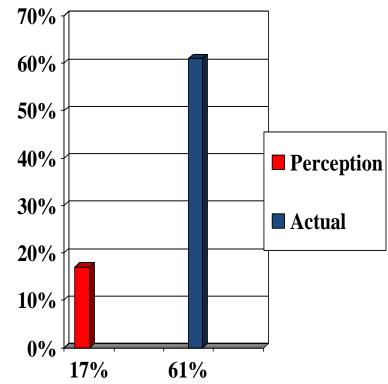
(Linkenbach & Perkins - 1999)



## **Actual Norms and Perceptions**

#### Montana Young Adults

*Percent of 18 – 24* year olds who had intervened to stop someone they knew from driving after the person consumed 2+ drinks within an hour. (Linkenbach & Perkins - 1999)









#### Impaired Driving Among Young Adults in Montana

## Results of Western vs. Eastern Montana after 15 month campaign


• 16.5% increase in support of .08 BAC law

• <u>13.7% decrease</u> in driving after 2+ drinks then driving w/in one hour in past month

 15% increase in use of non-drinking designated drivers when drinking

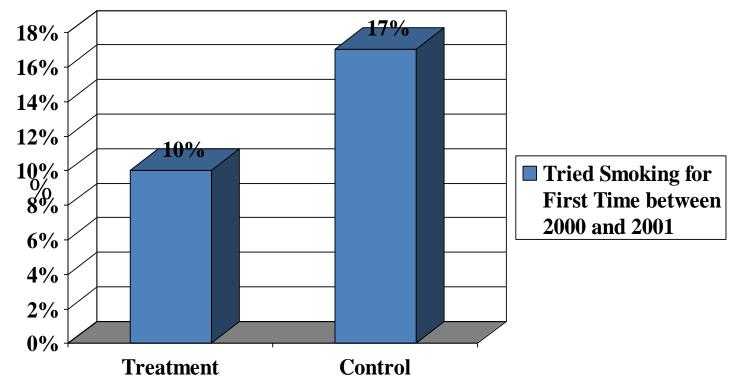


MOST Of Us Don't' Drink and Drive --Linkenbach & Perkins, 2005





## MT Youth Trying Smoking for the First Time Between 2000-2001







## Misperceptions of norms impact BOTH RISK and PROTECTION

- > Over-estimate the amount of risky or harmful behaviors in their "peers."
- ➤ Under-estimate the amount of healthy or protective behaviors.

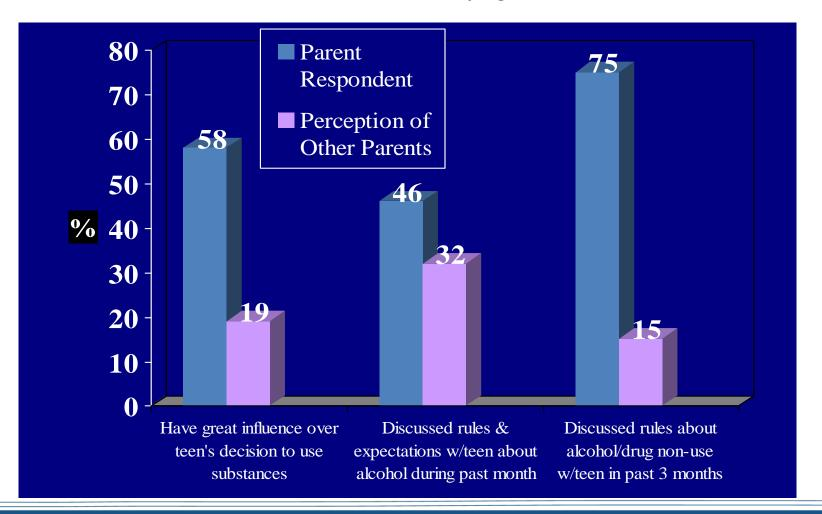




#### Montana Parent Norms Survey

#### "Not My Little Angel!"

Linkenbach, Perkins & Dejong, 2003





#### **Actual vs. Perceived Norms**

MOST (85%), Minnesota High School students in 10 schools, reported using alcohol less than monthly.

However, 48% of these same students (mis)perceived that MOST students drink monthly or more often.

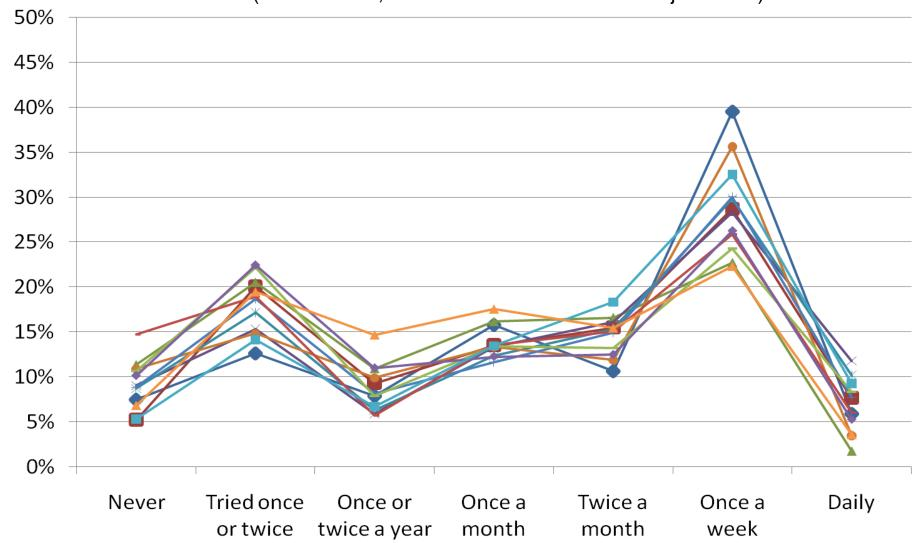
These students were <u>5 times</u> more likely to drink monthly than students who did NOT misperceive the norm.

Source: ten schools, MN P&I 2013 PCN Student Survey, grades 6-12, n=5137



#### "How often do you think most students in your school use alcohol?"

(Grades 7-12, MN – DHS Data from P&I Project 2009)





#### More and more students

2012-2015 Deer River

#### are making healthy choices!

Since 2012, The S.T.E.P. Coalition has partnered with the Deer River School District to engage in strategies to reduce and delay underage drinking among students. It's workings

#### REDUCE

Since 2012. monthly drinking use amond Deer River 6-12th graders

> reduced by 51%!

has been



Since 2012. 6-8th greders reporting they

**NEVER drink** alcohol has

increased by 70%!

87% of DRHS students DON'T drink alcohol in a typical month.




Deer River students who correctly perceive that MOST students DON'T DRINK are 5 TIMES LESS LIKELY to drink monthly themselves.

In four years, student perception of alcohol use by other students has been reduced by over





S.T.E.P. COALI STANDING TOGETHER EMBRACING PREVENTION





Personal Protective Equipment	Alcohol & Drug Abuse	Seatbelts & Traffic Safety Sexual Activity	Tax Compliance  Littering & Recycling
Re-Using Towels			Sexual Assault Risks & Protections
School Policies & Academic Integrity		Enforcement	Homophobia & Accord
		Child Abuse & Protections	& Acceptance of Others

**Energy Conservation** 





## Misperceptions of Norms are Pervasive







#### Perceptions of Low Risk of MJ. Is a Risk Factor

Marijuana	How much do you	18.2	Risk	Students who perceive the risk
Use (Q16f)	think people risk			of smoking marijuana one or
	harming themselves			twice a week as <u>no risk or slight</u>
	physically or in other			<u>risk</u> are 18.2 times MORE
	ways if they do the			LIKELY to use marijuana
	following? Smoke			monthly compared to students
	marijuana once or			who perceive the risk to be
	twice a week (Q27d)			moderate or great.

Linkenbach & Lubbers, 2016 MN PCN Student Survey. Minnesota DHS -ADAD

#### Accurate Perceptions of Norms are **Protective**

Marijuana How do you think the Use (Q16f) following people would feel about this statement? "Using marijuana is never a good thing for anyone my age to do." (Q14a)

89.6 Protective

Students who agree with the statement: "Using marijuana is never a good thing for anyone my age to do" are 89.6 times LESS LIKELY to use marijuana monthly than students who do NOT agree with the statement.

Linkenbach & Lubbers, 2016 MN PCN Student Survey. Minnesota DHS - ADAD

### HOPES AND CONCERNS










#### Perception is Everything....





### **Positive Community Norms**

#### The Norm

MOST Wisconsin adults, (70%), strongly agree that improving the well-being of children and families is important for healthy, strong communities.

## The GAP

#### The Perceived Norm

However, (72%) did not think most other Wisconsin adults felt the same way.









Improving the well-being of kids and families is something over 70% of Wisconsinites agree on. So let's do what it takes to make Wisconsin a safe, stable, nurturing place for every kid.

Because we're all in this together.

WISCONSIN'S IN IT FOR KIDS | INITFORKIDS.ORG

**©WCTF** and CAP Fund WI





#### PARENTS...Did You Know?

#### HIGH SCHOOL STUDENTS who agree that their

who agree that their parents would feel it was wrong for them to drink any amount of alcohol

#### **ARE 5 TIMES LESS LIKELY TO DRINK**

alcohol monthly.



Funded by the Minnesota Department of Human Services-Alcohol and Drug Abuse Division. Data taken from MN P & I 2013 Student Survey of 9-12th graders.



## 74% OF COLLEGE MEN VAYOU L D INTERVENT A SEXUAL ASSAULT

Market Science 1997 European Schools

#### Be a Friend

With a few well-timed words or actions, you could save a friend from becoming a victim of sexual assault. Or from committing one.

Billitti spenstra the National Second Joseph Botton. If you need help, or know someone who does, please call 1-800-636-HSPE. Free, Confidential, 24/7.

of beig, or know someone who does, phase call
800-836-93PE. Frees, Confidential, 24/7.

For survey data or more infe, sixit minu.org

RAPE, ABUSE E INCEST NATIONAL NETWORK

#### **RAINN**

Rape, Abuse & Incest National Network

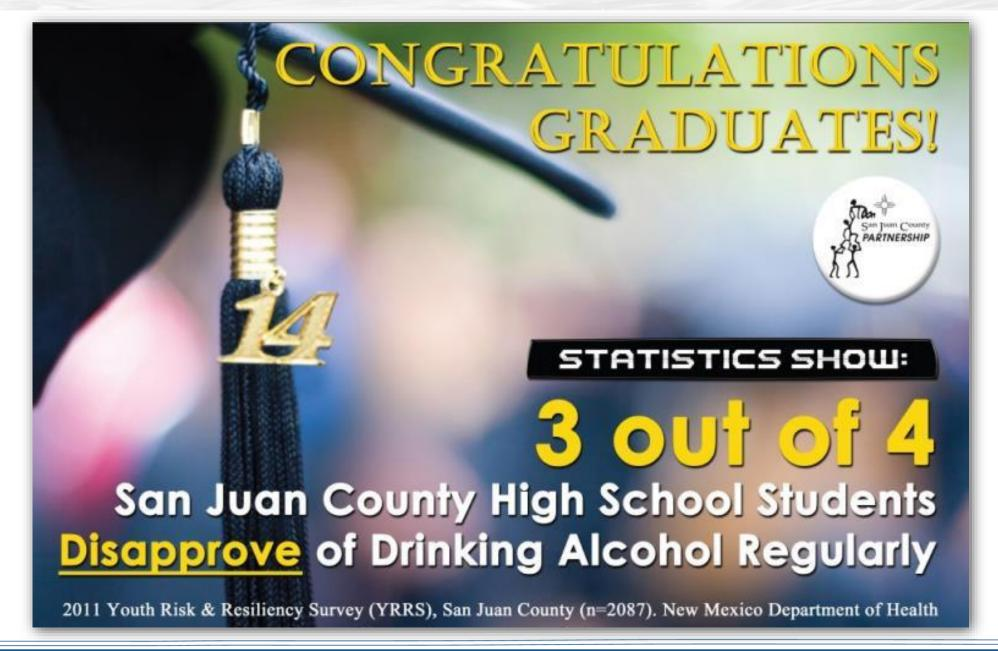
(social norms marketing - national campaign)

www.rainn.org/gcpost.html

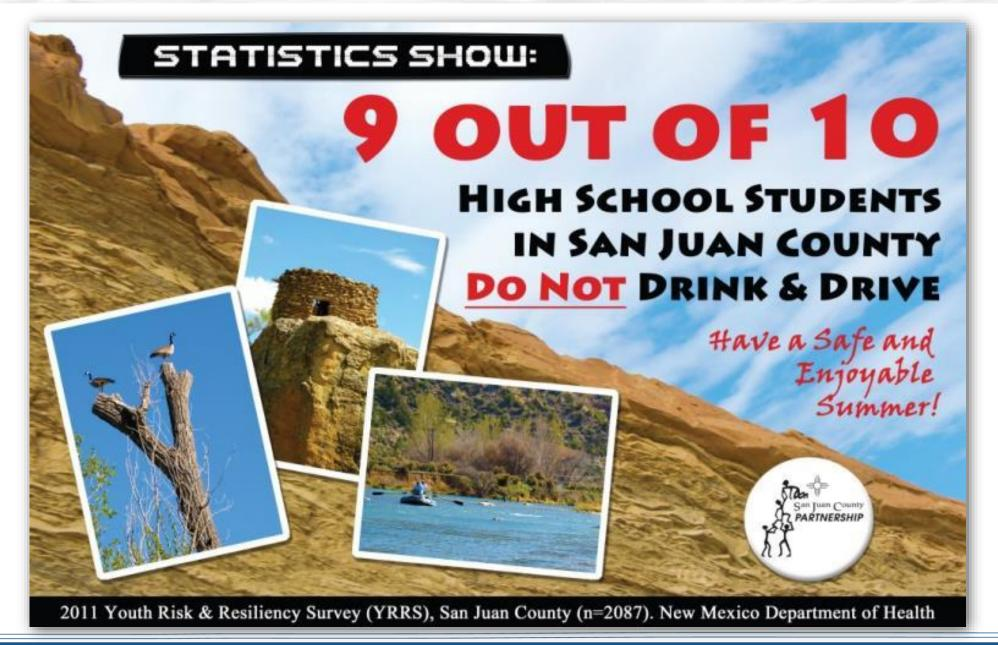






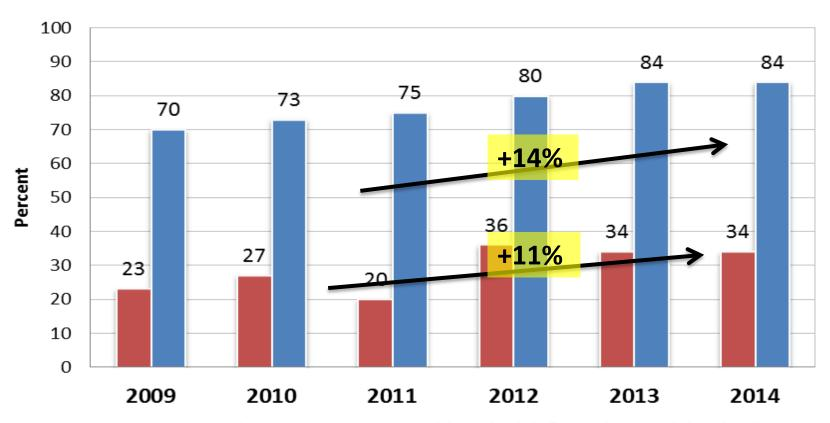








#### Did NOT Drink & Drive, Past 12 months - Shiprock

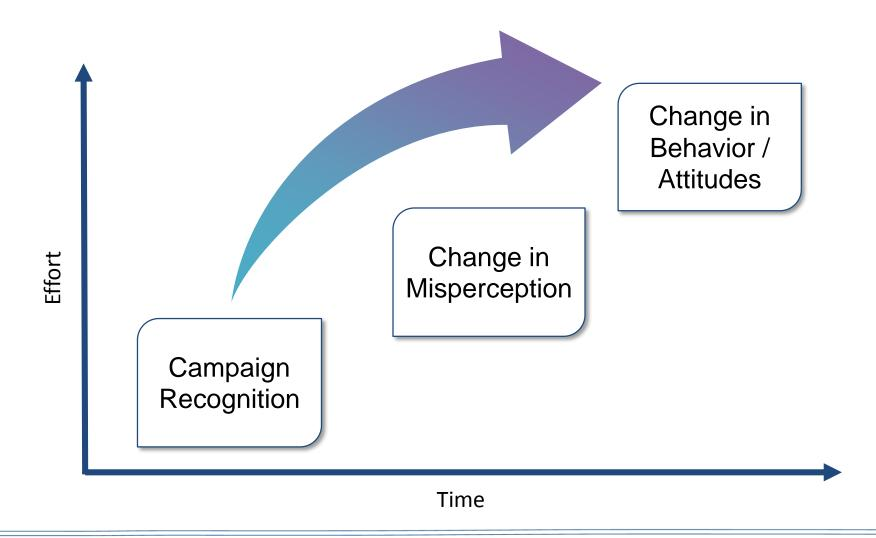


- Accurate Peer Perception of "MOST Students"
- Self-Report of "Never" in the past year

<u>Data Source</u>: Youth Survey Career Prep, Shiprock High & Northwest High Schools (2009, n=738; 2010, n=698; 2011, n=676; 2012, n=628, 2013, n=520)



#### Stages of Evaluation



## **Perceptions** and Misperceptions of Norms are Widespread







## our BIG Aha?

Misperceptions of norms operate as "hidden risk <u>AND</u> protective factors."

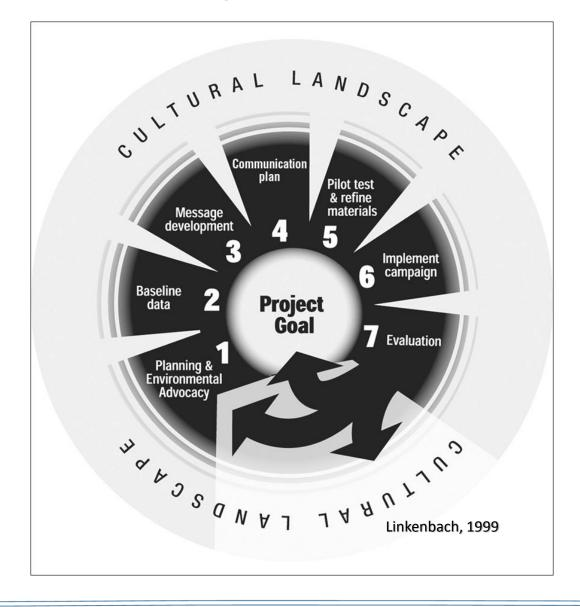
## We Can Strategically **Grow Positive** Community **Norms**





# 7 Step Montana Model of Positive Community Norms

**The 7-Step Montana Model** 







SMITH HIGH SCHOOL

MOST Smith students, 83%, Normative

**Inclusive** 

Reflective

Clear

Data-based and Source-specific

Neutral

don't drink in a typical week.



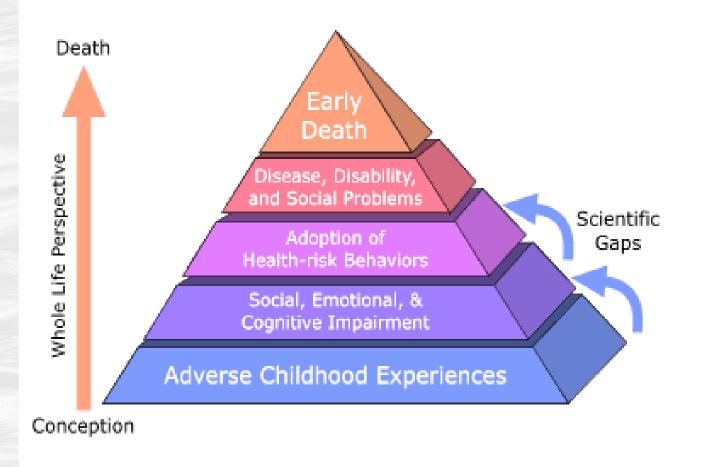
(2008 Smith Annual Health Survey, n=541)

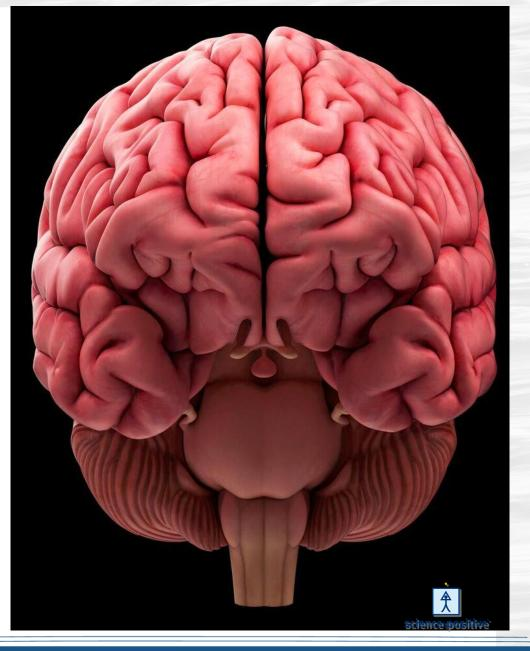
smithhighschool.com

**Positive** 

#### **ACES Pyramid**

(Adverse Childhood Experiences Study)







Safe, Stable, Nurturing Relationships and Environments

## Safe, Stable, Nurturing

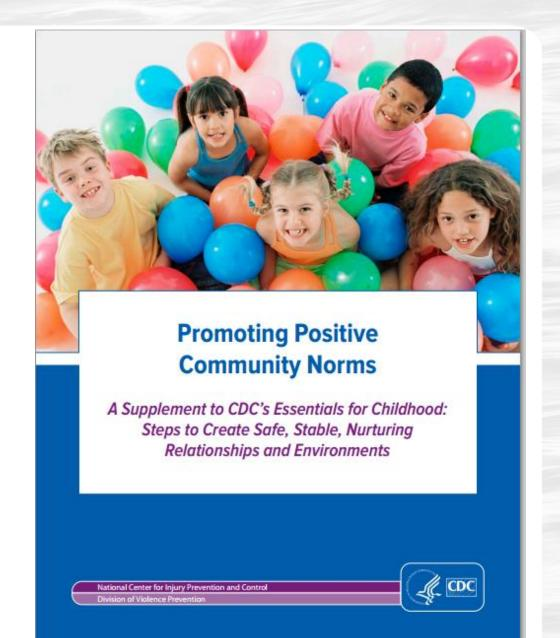









#### **Download at the CDC**








# We Need to Question our Perceptions



## Close the Gap Between **Actual and Perceived Norms**





#### What We Focus On Becomes Our Reality





"Dude...

That's not who we are..."

## Great leaders challenge core assumptions



## Montana Summer Institute July 6-9, 2016 Big Sky, MT





the MONTANA INSTITUTE



Montanalnstitute.com